TYPE 425 FAILSAFE ELECTRONIC CONVERTER CURRENT TO PRESSURE (I/P)

FEATURES

- •Advanced electronic control
- •Explosion proof
- •Failsafe operation (output pressure falls to *minimum on power failure)*
- •Vibration immune
- Weatherproof

GENERAL DESCRIPTION

The 425 proportional I/P converter uses advanced closed loop electronic control to achieve accurate, high resolution pressure control. It is available in explosion proof and intrinsically safe versions and its vibration immunity and weatherproofing make it ideal for field application.

TECHNICAL DATA

Pneumatic

•Output Signal	0.2-1bar (3-15psig) ; minimum outlet pressure less than 15mbar (0.2psig)
•Air Supply	Oil free, dry air, filtered to 5 microns; 1.3-4bar (18-60psig)
 Flow Capacity 	Up to 300NI/min (10scfm)
 Air Consumption 	0.6 l/min (0.02scfm) typical
 Response Time 	5 seconds (from 0 to 90% or 100 to 10% of output pressure into a 0.5 litre load)
•Total Error	$\pm 0.25\%$ of span (typical, independent error includes the combined effect of non-linearity, hysteresis, deadzone and repeatability)
 Temperature Effect 	Typically less than ±1% span between -10°C to +60°C
 Supply Sensitivity 	Less than 1% span for 10% supply pressure change
•Connections	1/4" NPT female standard (plus two integral 1/4" NPT gauge ports)

Physical


•Operating Temperature -40°C to +85°C

 Weatherproofing 	IP66, NEMA 4X (when mounted upright)
 Vibration 	Output pressure changes less than 1% for vibration amplitude 5mm 10-30Hz, 10g 30-500Hz
•Electromagnetic Compatibility	Compliant and CE marked in accordance with the EC E.M.C directive. Tested to standards: BS EN50082-2: 1995, BS EN50081-2: 1994
 Material of Construction 	n Aluminium and zinc diecasting with nitrile diaphragms, black epoxy powder coating standard
•Mass	930g

	5
 Mounting Position 	Integral bracket allows for surface or 50mm pipe mounting in any orientation. Note : The unit must be mounted upright to achieve the weatherproof ratings

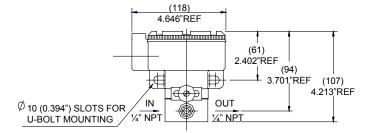
Electrical

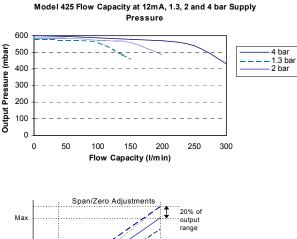
 Electrical Signal 	4-20mA (two wire); load presents 6 volts ($\pm 0.5V$) constant voltage drop to the current source
•Failure Mode	Signal falls to below 15mbar (0.2psig) when input signal fails
•Tight Shut-off	A potentiometer setting causes the output to fall to zero at between 3.2 and 4.5mA
 Connections 	1/2" NPT or M20 female; internal terminal block with capacity up to 2.5mm ² cable



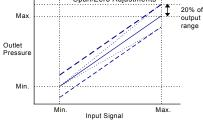
Installation Diagrams

M20 or ½" NPT





Characteristic Graphs



Ordering Information

		ORDER CODE		
CERTIFICATION	OUTPUT PRESSURE	Standard	Intrinsically Safe	Explosion/ Flame Proof
NONE	0.2-1bar		-	-
	3-15psig	AF0101	-	-
FACTORY MUTUAL	0.2-1bar	-	AF2121	AF2111
(1/2" NPT)	3-15psig	-	_	AF0111

Standard Models: Conduit entry 1/2" NPT

Options to special order:

Alternative pressure ranges Alternative conduit entry Dual and Triple certification

Certification

CERTIFICATION AGENCY	EXPLOSION PROOF/ FLAME PROOF	INTRINSICALLY SAFE	NON-INCENDIVE
FACTORY MUTUAL	Class I, Division I, Groups B, C and D; T6 ambient 75°C, T5 ambient 85°C	Class I, Division I, Groups A, B, C and D; T4 ambient 40°C, T3B ambient 70°C, T3A ambient 85°C	Class I, Division 2, Groups A, B, C and D; Class II, Division 2, Groups F and G; Class III, Division 2; T4 ambient 40°C, T3B ambient 70°C, T3A ambient 85°C
CSA	Class I, Groups B, C and D; Class II, Groups E, F and G; Class III; T6 @ 75°C, T5 @ 85°C	Class I, Groups A, B, C and D; Class II, Groups E, F and G; Class III; T4 @ 40°C, T3B @ 70°C, T3A @ 85°C	Class I, Division 2, Groups A, B, C and D; Class II, Division 2, Groups E, F and G; Class III; T6 @ 75°C, T5 @ 85°C N.B: Only Available as dual IS/NI Certified

Norgren Ltd., Cross Chancellor Street, Leeds, LS6 2RT. England. Telephone: +44 (0) 113 245 7587 Fax: +44 (0) 113 246 5735 Email: enquiries@norgren.com

ds425N 09/05

Our policy is one of continuous research and development. We therefore reserve the right to amend without notice the specifications given in this document. Customers are responsible for ensuring that the product is used only for the purpose for which it is intended. In case of doubt Norgren will be pleased to advise.